Contributed by Ben Young

BU. SHIP Nº 516171 SHEET Nº 1 OF 8.

COASTAL TRANSPORTS (SMALL).

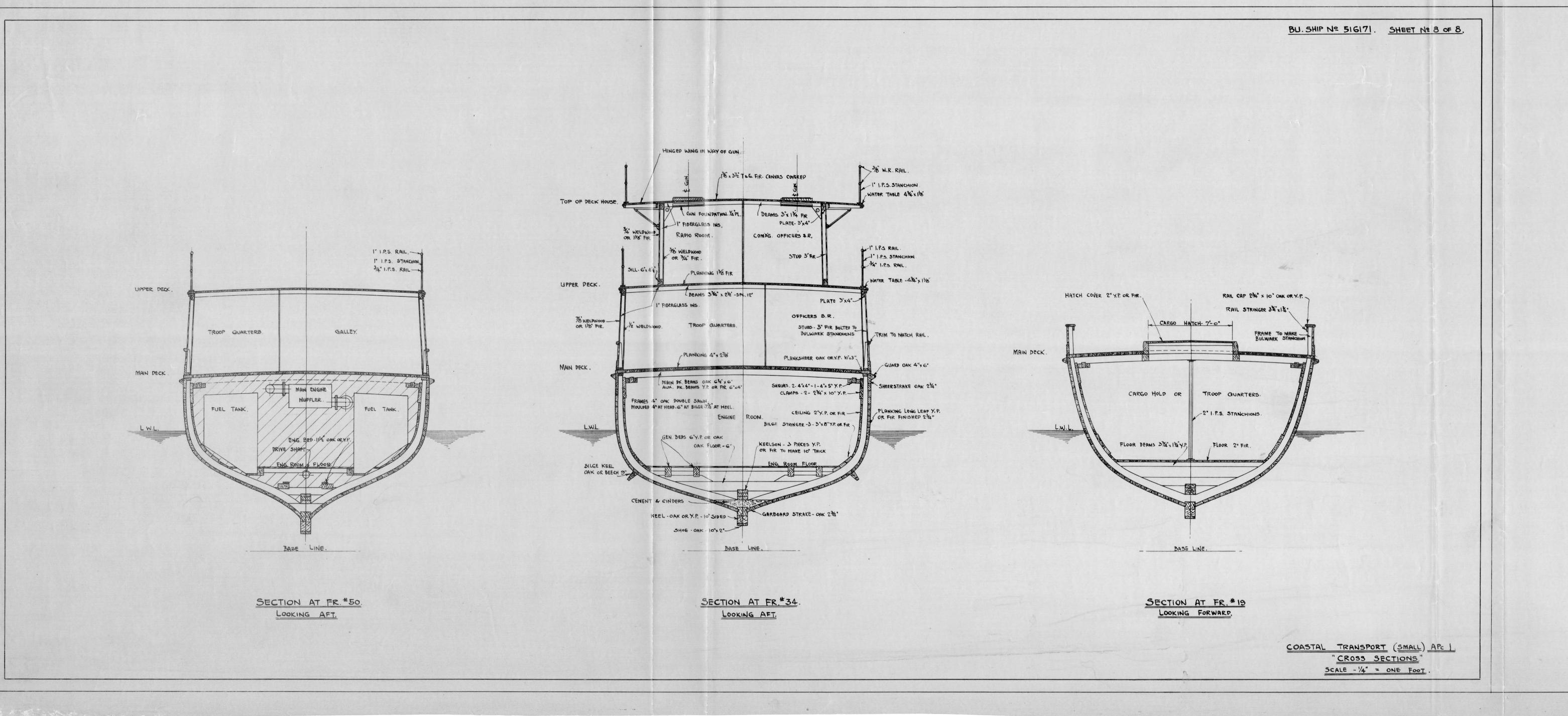
F.L. FULTON SHIPYARD - ANTIOCH-CALIF. APc. Nº 23" 28"~-101-103
NO bs 563 - NO bs 742

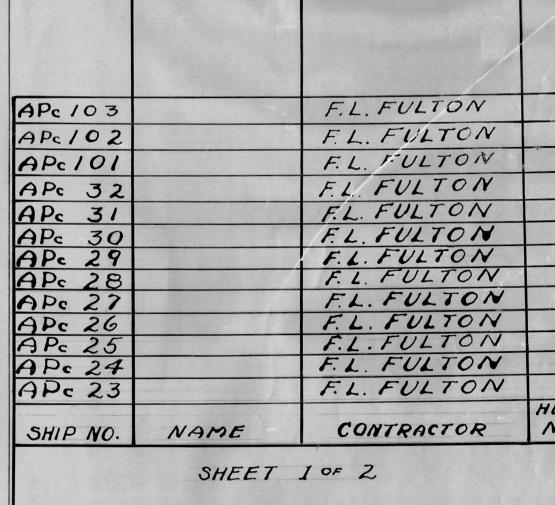
APc. Nº 23" 28"~-101-103
32

NUMBER AND ORDER OF SHEETS.					
SHEET	TITLE OF SHEET.				
1	COVER AND BACK.				
2	OUTBOARD PROFILE.				
3	INBOARD PROFILE.				
4	TOP OF PILOT HOUSE PLAN.				
5	UPPER DECK HOUSE PLAN.				
6	MAIN DECK PLAN.				
7	HOLD PLAN.				
8	CROSS SECTIONS.				

PRINCIPAL DIMENSIONS.	
ENGTH OVERALL.	103 FT. 21/2 IN.
LENGTH. L.W.L.	98 FT. 1/2 IN.
BEAM (MAX.)	21 FT. 21/2 IN.
MEAN DRAFT, ABOVE BOT, OF KEEL CORRESPONDING TO MAX. LOAD DISPLACEMENT.	8 FT. 3% IN.
DISPLACEMENT (MAX. LOAD.)	212 TONS
DIESEL OIL.	6500 GAL.
POTABLE WATER.	2750 GAL.

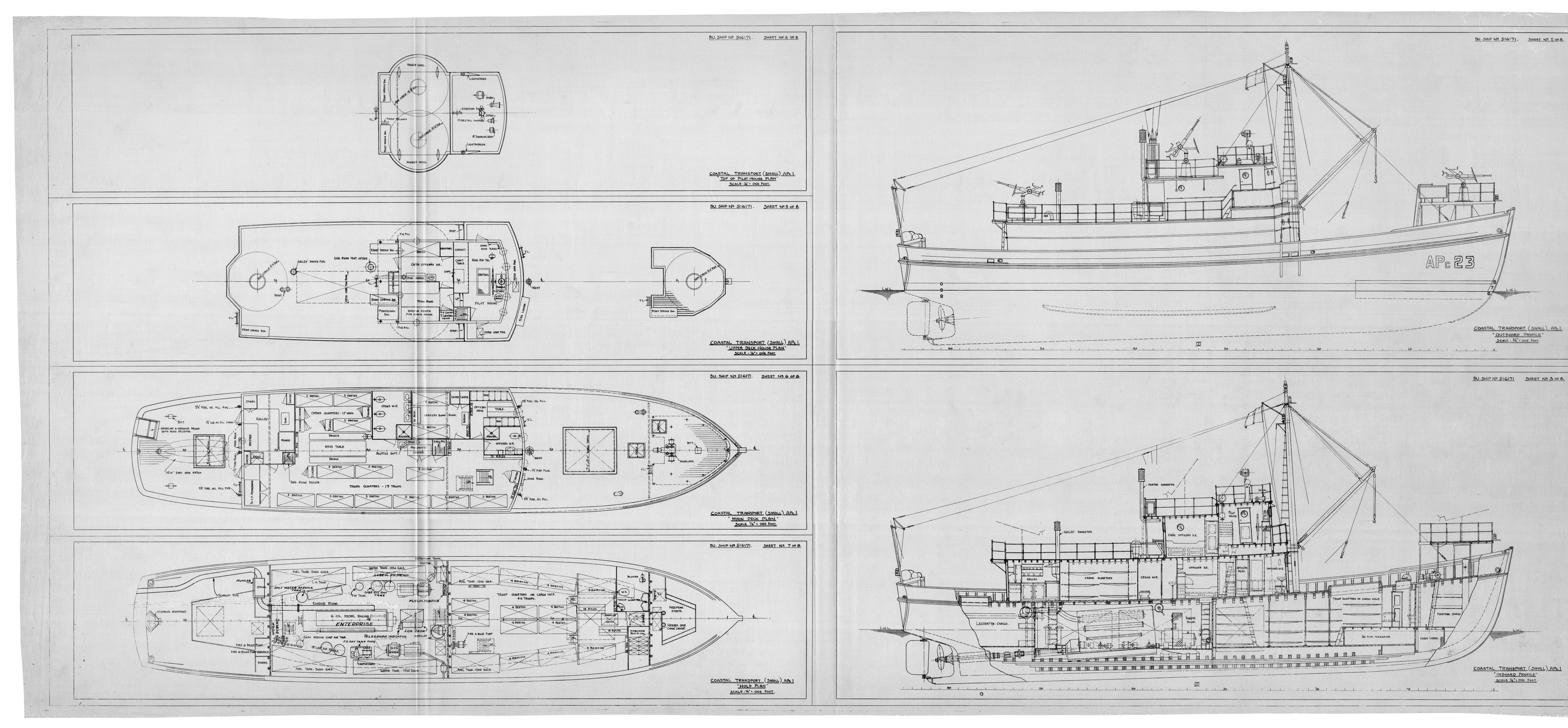
GENERAL PLANS.
- ELDREDGE - Mª INNIS INC. COLLABORATING BOSTON, MASS. MARINE ENGINEERS.
PLAN Nº 36.
DATE: AUG. 18-1942. DRAWN BY: G. HURST. TRACED BY: " CHIEF DRAFTSMAN.
DATE: 10 SEPT 42 CABINIONIAN FOR S.L. EASON LT. CM/R. SSOR OF SHIPBUILDING, U.S.N. QUINCY, MASS.





OFF Nº APc 170

BOOKLET OF GENERAL PLANS COASTAL TRANSPORT



APc 103

APc 102

APc 101

APc 101

APc 32

FL. FULTON

APc 31

APc 30

APc 30

APc 30

APc 29

APc 29

APc 28

APc 27

APc 26

APc 25

APc 26

APc 27

APc 27

APc 28

APc 28

APc 29

APC 29

APC 29

APC 29

APC 20

SHEET Nº 2 of 2

JOHN ALDEN-ELDRIDGE MEINIS CO.

COLLABORATING

NAVAL ARCHITECTS

MARINE ENGINEER

BOSTON MASS.

DESIGN Nº 288-C-729 PLAN No.36

OFF NO APC 170

FINISHED PLAN

EXAMINED & FOUND CORRECT G.G. Mayo fr. FOR C.O.KELL

APPROVAL LETTER

APC 23-32 / 51-3(46632)T22

OCT. 18-1943

FOR C.O.KELL

CAPTROLOGY

SUPERVISOR OF SHIPBUILDING - U.S.N.

BOOKLET OF GENERAL PLANS

COASTAL TRANSPORT

(SMALL)

BUREAU OF SHIPS PLAN NUMBER

OFF. Nº APc 170 APc 23-50103-392604

APc 27		F.L. FULTON	
APc 26		F. L. FULTON	
APc 25		F.L. FULTON	
APc 24		F.L. FULTON	
APc 23		F.L. FULTON	
SHIP Nº	NAME	CONTRACTOR	NO

SHEET Nº 2 OF 2

JOHN ALDEN-ELDRIDGE MOINNIS CO.

NAVAL ARCHITECTS

MARINE ENGINEERS

BOSTON MASS.

DESIGN Nº 288-C-729 PLAN Nº.36

FINISHED PLAN

EXAMINED FOUND CORRECT G.Q. Plays for C.O. HELL

APPROVAL LETTER

APPROVAL LETTER

APPROVAL LETTER

SUPERVISOR OF SHIPBUILDING - U.S. N.

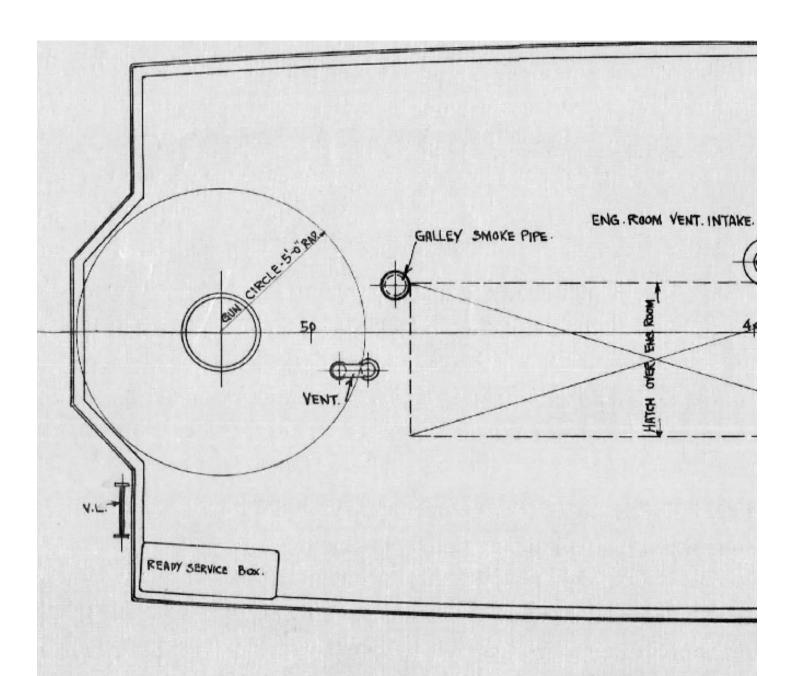
APPLIOI-103 / 51-3 (46632) T22

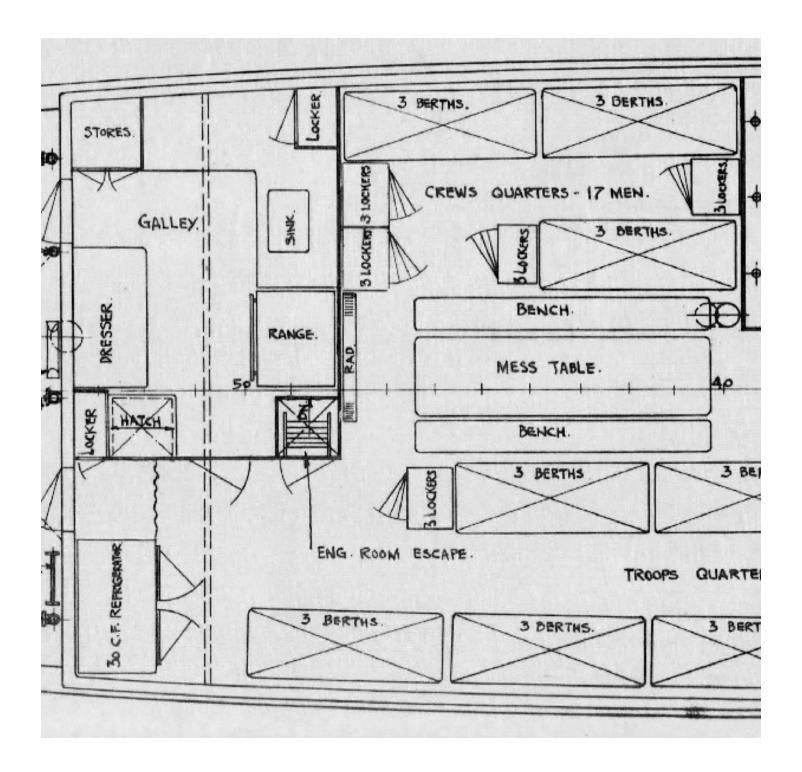
Oct. 18-1943

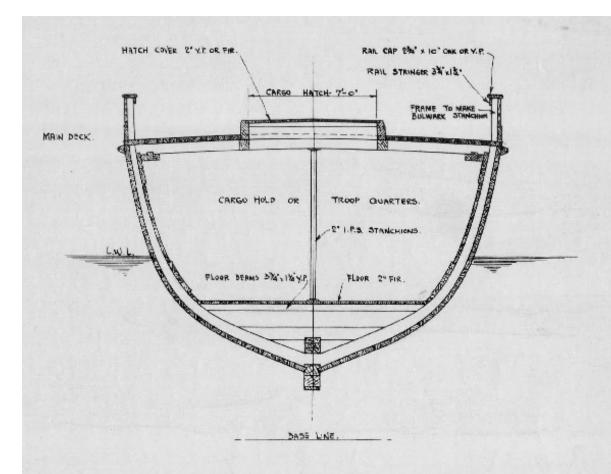
BOOKLET OF GENERAL PLANS
COASTAL TRANSPORT
(SMALL)

BUREAU OF SHIPS PLAN NUMBER

OFF. Nº APC 170 APC 23-50103-392604



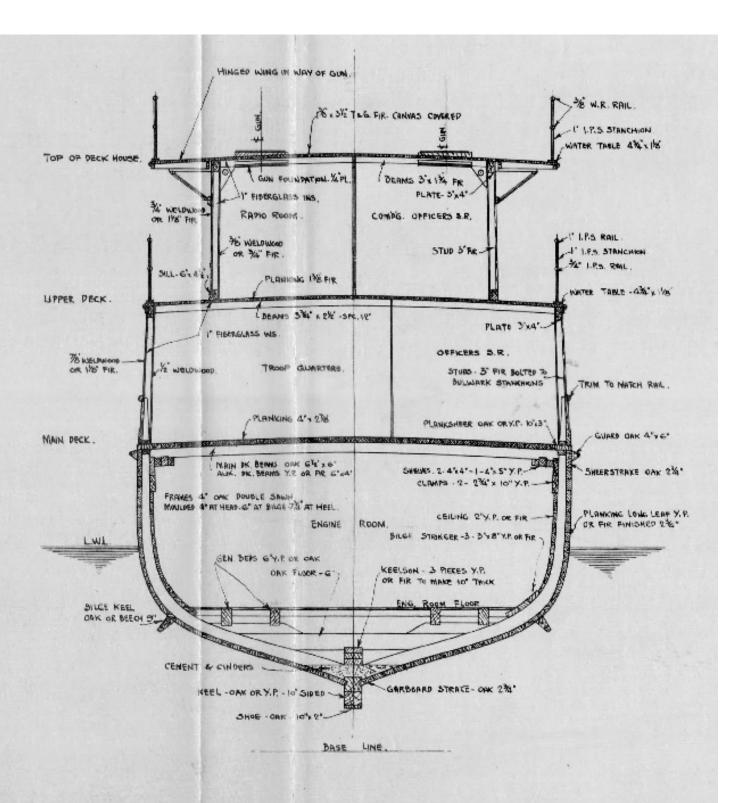




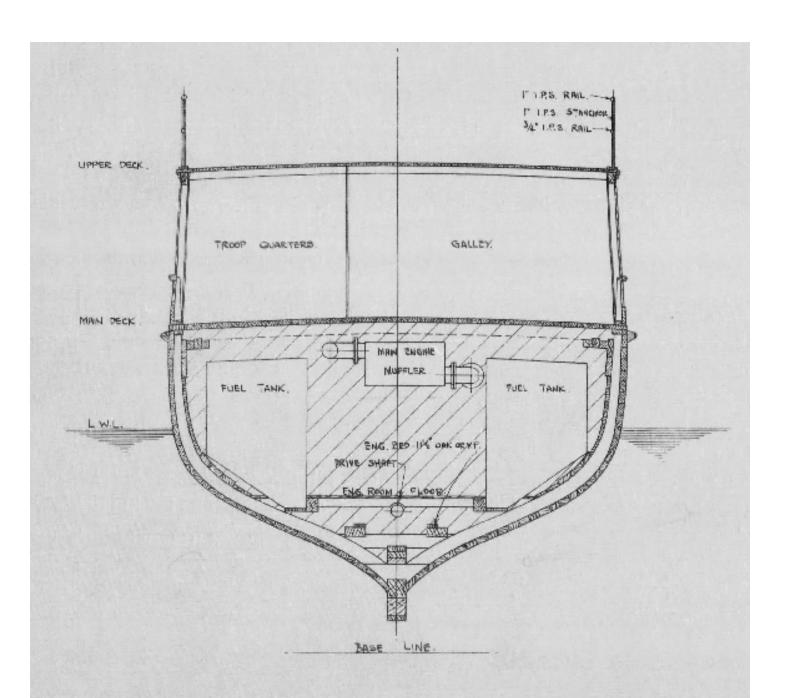
SECTION AT FR. # 19

"CROSS SECTIONS."

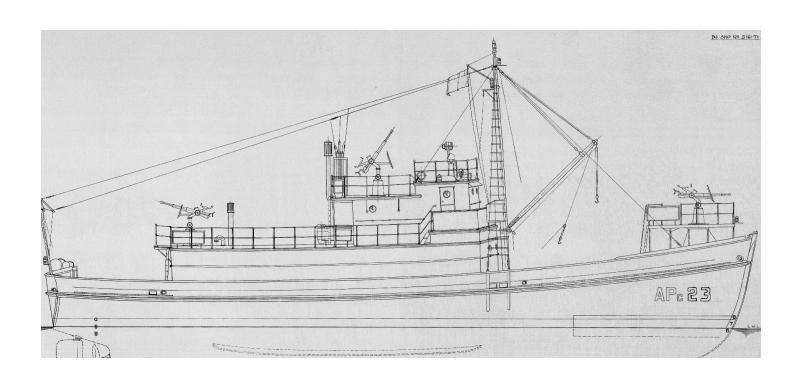
SCALE - 1/4" = ONE FOOT.



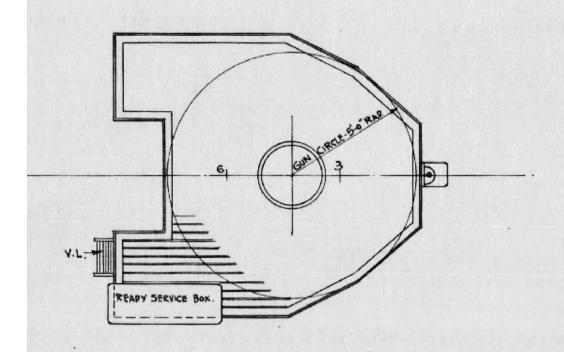
SECTION AT FR. *34.



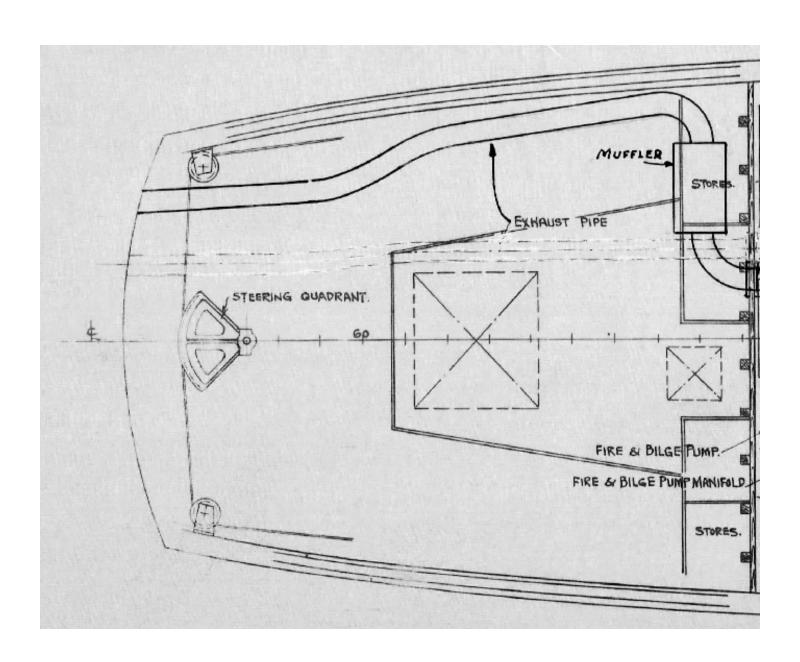
SECTION AT FR. *50.

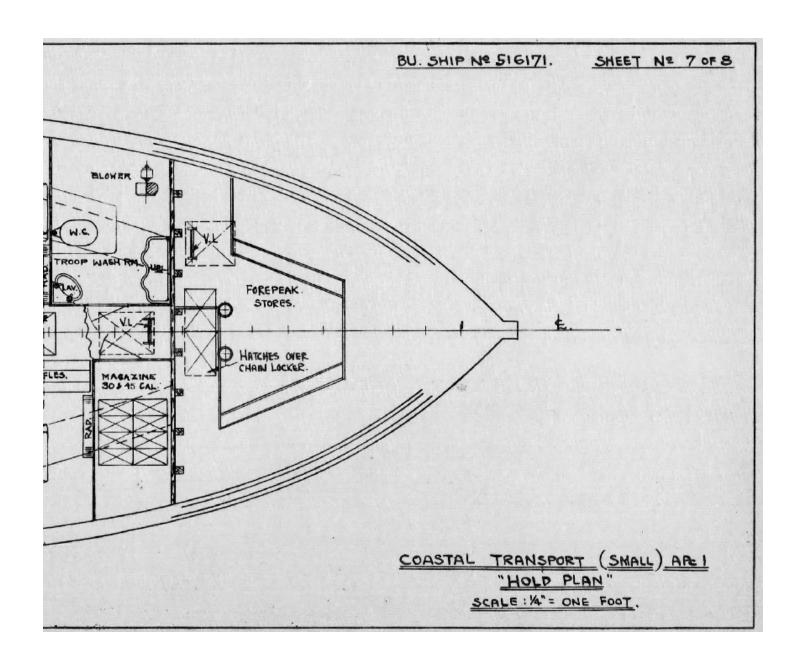


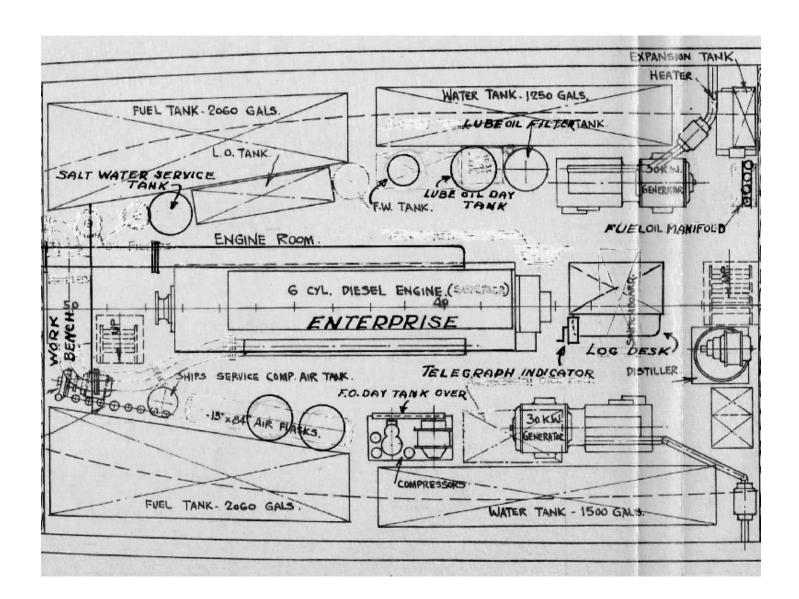
BU. SHIP Nº 516171. SHEET Nº 5 OF 8.

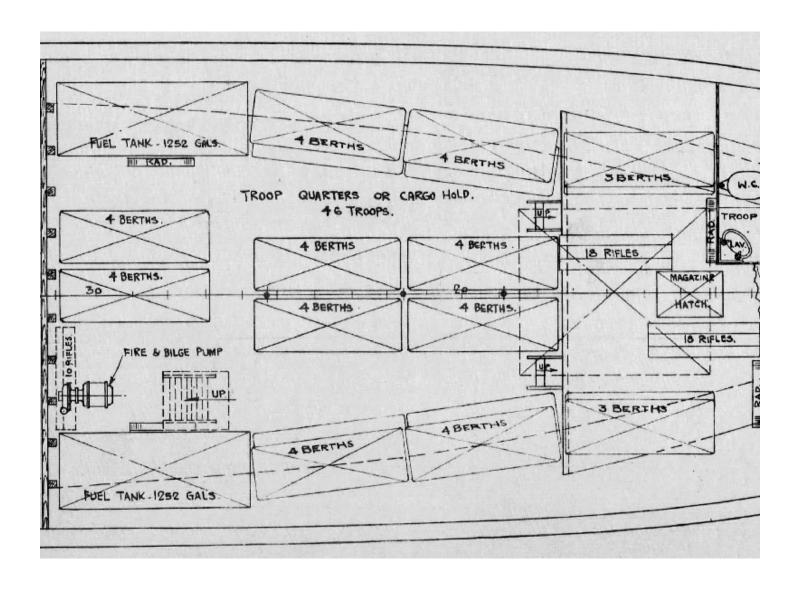


COASTAL TRANSPORT (SMALL) APC !.
"UPPER DECK HOUSE PLAN"
SCALE - 1/4" = ONE FOOT.

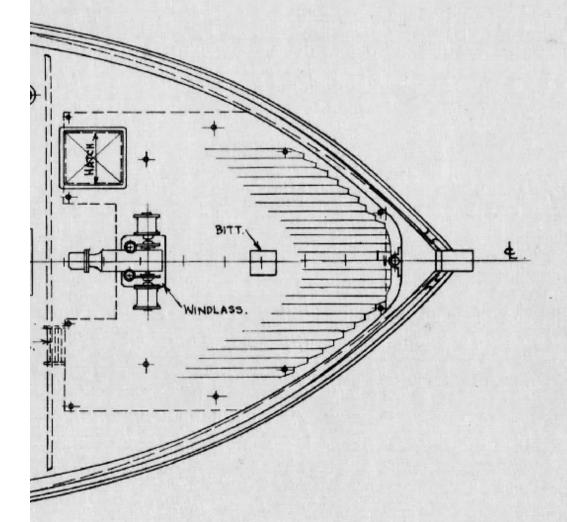








BU. SHIP Nº 516171. SHEET Nº 6 OF 8.



COASTAL TRANSPORT (SMALL) APE !.

"MAIN DECK PLAN"

SCALE 1/4" = ONE FOOT.

